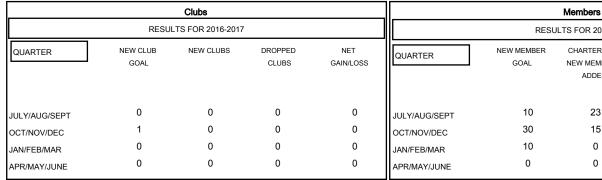


MONTHLY MEMBERSHIP PROGRESS REPORT

District 1 F

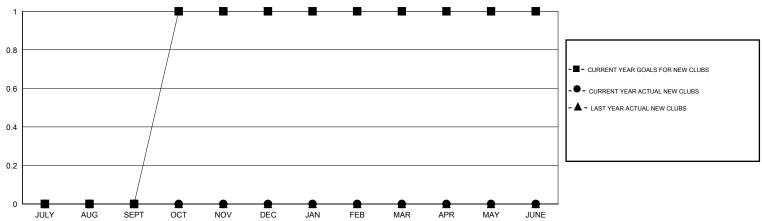
Results as of: 11/30/2016

THOMAS MATNEY **LOCATION ILLINOIS** $\mathsf{GMT}\;\mathsf{CA}\;1$

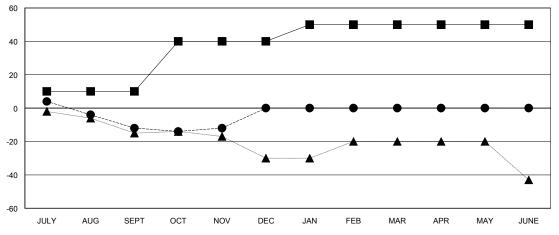


Members								
RESULTS FOR 2016-2017								
QUARTER	NEW MEMBER GOAL	CHARTER AND NEW MEMBERS ADDED	DROPPED MEMBERS	NET GAIN/LOSS				
JULY/AUG/SEPT	10	23	35	-12				
OCT/NOV/DEC	30	15	15	0				
JAN/FEB/MAR	10	0	0	0				
APR/MAY/JUNE	0	0	0	0				

GOALS AND ACTUAL NEW CLUBS CUMULATIVE



GOALS AND ACTUAL MEMBERS CUMULATIVE



_	CURRENT YEAR GOALS FOR NEW
1EMB	ERS

CURRENT YEAR ACTUAL MEMBERS

- LAST YEAR ACTUAL MEMBERS

DROPPED CLUBS: 0	
DROPPED MEMBERS	
DECEASED	2
CLUB CANCELLED	0
OTHER	48
TOTAL	50

17 CLUBS OF 36 ADDED 1 OR MORE NEW MEMBERS	GENDER DISTRIBU MALE FEMALE	TION 772 (71.48%) 308 (28.52%)	
CLICK HERE FOR HEALTH ASSESSMENT DATA	FAMILY UNIT MEMBERS HEAD OF HOUSEHOLD		180 87

NON-HEAD OF HOUSEHOLD

93